

First step

EVALUATION OF THE PATIENT, DIAGNOSIS, TREATMENT PLAN AND PROGNOSIS



Second step
Primary impression

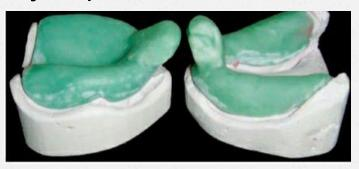






Third step
Secondary impression











Fourth step
Upper and lower jaw relation





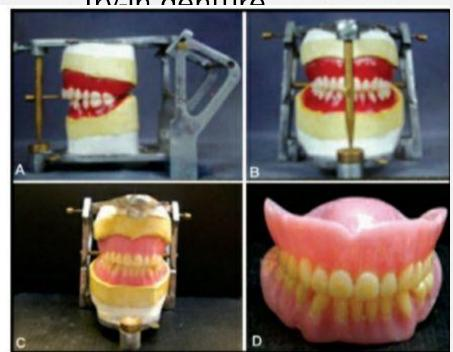






Fifth step

Try_in dantura



Insertion and patient instruction



FIGURE 18.5: Extraction of anterior teeth



